
bank muscat SAOG

Basel III Disclosures

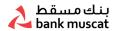


March 31, 2023



Contents


TABLE 1 BASEL III COMMON DISCLOSURE TEMPLATE	2
TABLE 2A RECONCILIATION BETWEEN PUBLISHED FINANCIAL STATEMENTS AND	
REGULATORY SCOPE OF CONSOLIDATION	5
TABLE 2B RECONCILIATION BETWEEN EXPANDED LINE ITEMS AS PER PUBLISHED FINANCIAL STATEMENTS AND REGULATORY SCOPE OF CONSOLIDATION WITH	
REFERENCE TO TABLE 1	6
TABLE 2B RECONCILIATION BETWEEN PUBLISHED FINANCIAL STATEMENTS AND REGULATORY SCOPE OF CONSOLIDATION WITH REFERENCE TO REGULATORY	
CAPITAL WORKING IN TABLE 1	7
TABLE 3 MAIN FEATURES OF REGULATORY CAPITAL INSTRUMENTS	8
LEVERAGE RATIO	ΙO




The Central Bank of Oman has issued final guidelines on the implementation of the new capital norms as well as the Liquidity norms along with the phase-in arrangements and reporting norms. The bank muscat remains strongly capitalised. The appended tables are part of the disclosures under the new accord:

Table 1 Basel III common disclosure template

		RO '000	
Comm	on Equity Tier 1 capital: instruments and reserves		Reference to Table 2b
1	Directly issued qualifying common share capital (and equivalent for non-joint stock companies) plus related stock surplus	906,855	a= a1+ a2
2	Retained earnings	155,100	b
3	Accumulated other comprehensive income (and other reserves)	549,487	c = c1 + c2
4	Directly issued capital subject to phase out from CET1 (only applicable to non-joint stock companies)	-	
5	Common share capital issued by subsidiaries and held by third parties (amount allowed in group CET1)	-	
6	Common Equity Tier 1 capital before regulatory adjustments	1,611,442	
	Common Equity Tier 1 capital: regulatory adjustments		
7	Prudential valuation adjustments	16,405	d= (Absolute d1+d2)
8	Goodwill (net of related tax liability)	-	
9	Other intangibles other than mortgage-servicing rights (net of related tax liability)	-	
10	Deferred tax assets that rely on future profitability excluding those arising from temporary differences (net of related tax liability)	-	
11	Cash-flow hedge reserve	-	
12	Shortfall of provisions to expected losses	-	
13 14	Securitisation gain on sale (as set out in paragraph 14.9 of CP-1) Gains and losses due to changes in own credit risk on fair valued liabilities.	-	
15	Defined-benefit pension fund net assets	_	
16	Investments in own shares (if not already netted off paid-in capital on reported balance sheet)	_	
17	Reciprocal cross-holdings in common equity	-	
18	Investments in the capital of banking, financial, insurance and takaful entities that are outside the scope of regulatory consolidation, net of eligible short positions, where the bank does not own more than 10% of the issued share capital (amount above 10% threshold)	-	
19	Significant investments in the common stock of banking, financial, insurance and takaful entities that are outside the scope of regulatory consolidation, net of eligible short positions (amount above 10% threshold)	53,835	е
20	Mortgage Servicing rights (amount above 10% threshold)	-	
21	Deferred tax assets arising from temporary differences (amount above 10% threshold, net of related tax liability)	6,159	f=(f1-f2)
22	Amount exceeding the 15% threshold	-	
23	of which: significant investments in the common stock of financials	-	
24	of which: mortgage servicing rights	-	
25	of which: deferred tax assets arising from temporary differences	-	
26	National specific regulatory adjustments REGULATORY ADJUSTMENTS APPLIED TO COMMON EQUITY TIER 1 IN RESPECT OF AMOUNTS SUBJECT TO PRE-BASEL III TREATMENT	-	
27	Regulatory adjustments applied to Common Equity Tier 1 due to insufficient Additional Tier 1 and Tier 2 to cover deductions	-	
28	Total regulatory adjustments to Common equity Tier 1	76,399	
29	Common Equity Tier 1 capital (CET1)	1,535,043	
		Dago 2 of 10	

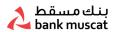


	onal Tior 1 canital: instruments		
30	onal Tier 1 capital: instruments Directly issued qualifying Additional Tier 1 instruments plus related stock surplus	505,320	g
31	of which: classified as equity under applicable accounting standards 5	505,320	y
32	of which: classified as liabilities under applicable accounting standards 5	303,320	
33		-	
33	Directly issued capital instruments subject to phase out from Additional Tier 1	-	
34	Additional Tier 1 instruments (and CET1 instruments not included in row 5) issued by subsidiaries	-	
25	and held by third parties (amount allowed in group AT1)		
35	of which: instruments issued by subsidiaries subject to phase out	-	
36	Additional Tier 1 capital before regulatory adjustments	505,320	
Δdditi	onal Tier 1 capital: regulatory adjustments		
37	Investments in own Additional Tier 1 instruments		
38	Reciprocal cross-holdings in Additional Tier 1 instruments	_	
50	Investments in the capital of banking, financial, insurance and takaful entities that are outside the		
39	scope of regulatory consolidation, net of eligible short positions, where the bank does not own	_	
39	more than 10% of the issued common share capital of the entity (amount above 10% threshold)	-	
40	Significant investments in the capital of banking, financial, insurance and takaful entities that are	-	
	outside the scope of regulatory consolidation (net of eligible short positions)		
44	National specific regulatory adjustments		
41	REGULATORY ADJUSTMENTS APPLIED TO ADDITIONAL TIER 1 IN RESPECT OF AMOUNTS	-	
	SUBJECT TO PRE-BASEL III TREATMENT		
42	Regulatory adjustments applied to Additional Tier 1 due to insufficient Tier 2 to cover deductions	-	
43	Total regulatory adjustments to Additional Tier 1 capital	-	
44	Additional Tion 1 conital (AT1)	FOF 220	
44	Additional Tier 1 capital (AT1)	505,320	
45	Tier 1 capital (T1 = CET1 + AT1)	2,040,363	
	capital: instruments and provisions	_,0 :0,000	
46	Directly issued qualifying Tier 2 instruments plus related stock surplus	_	
47	Directly issued capital instruments subject to phase out from Tier 2	_	
- 7/	Tier 2 instruments (and CET1 and AT1 instruments not included in rows 5 or 34) issued by	_	
48	subsidiaries and held by third parties (amount allowed in group Tier 2)	-	
49			
77			
	of which: instruments issued by subsidiaries subject to phase out	-	h
		- 07 704	h - Absoluto
50	Provisions and Cumulative gains on fair value	97,704	=Absolute
50	Provisions and Cumulative gains on fair value		
		97,704 97,704	=Absolute
50 51	Provisions and Cumulative gains on fair value Tier 2 capital before regulatory adjustments		=Absolute
50 51 Tier 2	Provisions and Cumulative gains on fair value Tier 2 capital before regulatory adjustments capital: regulatory adjustments		=Absolute
50 51 Tier 2 52	Provisions and Cumulative gains on fair value Tier 2 capital before regulatory adjustments capital: regulatory adjustments Investments in own Tier 2 instruments		=Absolute
50 51 Tier 2	Provisions and Cumulative gains on fair value Tier 2 capital before regulatory adjustments capital: regulatory adjustments Investments in own Tier 2 instruments Reciprocal cross-holdings in Tier 2 instruments		=Absolute
50 51 Tier 2 52 53	Provisions and Cumulative gains on fair value Tier 2 capital before regulatory adjustments capital: regulatory adjustments Investments in own Tier 2 instruments Reciprocal cross-holdings in Tier 2 instruments Investments in the capital of banking, financial, insurance and takaful entities that are outside the		=Absolute
50 51 Tier 2 52	Provisions and Cumulative gains on fair value Tier 2 capital before regulatory adjustments capital: regulatory adjustments Investments in own Tier 2 instruments Reciprocal cross-holdings in Tier 2 instruments Investments in the capital of banking, financial, insurance and takaful entities that are outside the scope of regulatory consolidation, net of eligible short positions, where the bank does not own		=Absolute
50 51 Tier 2 52 53	Provisions and Cumulative gains on fair value Tier 2 capital before regulatory adjustments capital: regulatory adjustments Investments in own Tier 2 instruments Reciprocal cross-holdings in Tier 2 instruments Investments in the capital of banking, financial, insurance and takaful entities that are outside the scope of regulatory consolidation, net of eligible short positions, where the bank does not own more than 10% of the issued common share capital of the entity (amount above the 10%		=Absolute
50 51 Tier 2 52 53	Provisions and Cumulative gains on fair value Tier 2 capital before regulatory adjustments capital: regulatory adjustments Investments in own Tier 2 instruments Reciprocal cross-holdings in Tier 2 instruments Investments in the capital of banking, financial, insurance and takaful entities that are outside the scope of regulatory consolidation, net of eligible short positions, where the bank does not own more than 10% of the issued common share capital of the entity (amount above the 10% threshold)		=Absolute
50 51 Tier 2 52 53	Provisions and Cumulative gains on fair value Tier 2 capital before regulatory adjustments capital: regulatory adjustments Investments in own Tier 2 instruments Reciprocal cross-holdings in Tier 2 instruments Investments in the capital of banking, financial, insurance and takaful entities that are outside the scope of regulatory consolidation, net of eligible short positions, where the bank does not own more than 10% of the issued common share capital of the entity (amount above the 10% threshold) Significant investments in the capital banking, financial, insurance and takaful entities that are		=Absolute
50 51 Tier 2 52 53 54	Provisions and Cumulative gains on fair value Tier 2 capital before regulatory adjustments capital: regulatory adjustments Investments in own Tier 2 instruments Reciprocal cross-holdings in Tier 2 instruments Investments in the capital of banking, financial, insurance and takaful entities that are outside the scope of regulatory consolidation, net of eligible short positions, where the bank does not own more than 10% of the issued common share capital of the entity (amount above the 10% threshold) Significant investments in the capital banking, financial, insurance and takaful entities that are outside the scope of regulatory consolidation (net of eligible short positions)		=Absolute
50 51 Tier 2 52 53 54	Provisions and Cumulative gains on fair value Tier 2 capital before regulatory adjustments capital: regulatory adjustments Investments in own Tier 2 instruments Reciprocal cross-holdings in Tier 2 instruments Investments in the capital of banking, financial, insurance and takaful entities that are outside the scope of regulatory consolidation, net of eligible short positions, where the bank does not own more than 10% of the issued common share capital of the entity (amount above the 10% threshold) Significant investments in the capital banking, financial, insurance and takaful entities that are outside the scope of regulatory consolidation (net of eligible short positions) National specific regulatory adjustments		=Absolute
50 51 Tier 2 52 53 54	Provisions and Cumulative gains on fair value Tier 2 capital before regulatory adjustments capital: regulatory adjustments Investments in own Tier 2 instruments Reciprocal cross-holdings in Tier 2 instruments Investments in the capital of banking, financial, insurance and takaful entities that are outside the scope of regulatory consolidation, net of eligible short positions, where the bank does not own more than 10% of the issued common share capital of the entity (amount above the 10% threshold) Significant investments in the capital banking, financial, insurance and takaful entities that are outside the scope of regulatory consolidation (net of eligible short positions) National specific regulatory adjustments REGULATORY ADJUSTMENTS APPLIED TO TIER 2 IN RESPECT OF AMOUNTS SUBJECT TO PRE-		=Absolute
50 51 Tier 2 52 53 54 55	Provisions and Cumulative gains on fair value Tier 2 capital before regulatory adjustments Capital: regulatory adjustments Investments in own Tier 2 instruments Reciprocal cross-holdings in Tier 2 instruments Investments in the capital of banking, financial, insurance and takaful entities that are outside the scope of regulatory consolidation, net of eligible short positions, where the bank does not own more than 10% of the issued common share capital of the entity (amount above the 10% threshold) Significant investments in the capital banking, financial, insurance and takaful entities that are outside the scope of regulatory consolidation (net of eligible short positions) National specific regulatory adjustments REGULATORY ADJUSTMENTS APPLIED TO TIER 2 IN RESPECT OF AMOUNTS SUBJECT TO PRE-BASEL III TREATMENT		=Absolute
50 51 Tier 2 52 53 54	Provisions and Cumulative gains on fair value Tier 2 capital before regulatory adjustments capital: regulatory adjustments Investments in own Tier 2 instruments Reciprocal cross-holdings in Tier 2 instruments Investments in the capital of banking, financial, insurance and takaful entities that are outside the scope of regulatory consolidation, net of eligible short positions, where the bank does not own more than 10% of the issued common share capital of the entity (amount above the 10% threshold) Significant investments in the capital banking, financial, insurance and takaful entities that are outside the scope of regulatory consolidation (net of eligible short positions) National specific regulatory adjustments REGULATORY ADJUSTMENTS APPLIED TO TIER 2 IN RESPECT OF AMOUNTS SUBJECT TO PRE-		=Absolute
50 51 Tier 2 52 53 54 55 56	Provisions and Cumulative gains on fair value Tier 2 capital before regulatory adjustments Capital: regulatory adjustments Investments in own Tier 2 instruments Reciprocal cross-holdings in Tier 2 instruments Investments in the capital of banking, financial, insurance and takaful entities that are outside the scope of regulatory consolidation, net of eligible short positions, where the bank does not own more than 10% of the issued common share capital of the entity (amount above the 10% threshold) Significant investments in the capital banking, financial, insurance and takaful entities that are outside the scope of regulatory consolidation (net of eligible short positions) National specific regulatory adjustments REGULATORY ADJUSTMENTS APPLIED TO TIER 2 IN RESPECT OF AMOUNTS SUBJECT TO PRE-BASEL III TREATMENT Total regulatory adjustments to Tier 2 capital	97,704	=Absolute
50 51 Tier 2 52 53 54 55	Provisions and Cumulative gains on fair value Tier 2 capital before regulatory adjustments Capital: regulatory adjustments Investments in own Tier 2 instruments Reciprocal cross-holdings in Tier 2 instruments Investments in the capital of banking, financial, insurance and takaful entities that are outside the scope of regulatory consolidation, net of eligible short positions, where the bank does not own more than 10% of the issued common share capital of the entity (amount above the 10% threshold) Significant investments in the capital banking, financial, insurance and takaful entities that are outside the scope of regulatory consolidation (net of eligible short positions) National specific regulatory adjustments REGULATORY ADJUSTMENTS APPLIED TO TIER 2 IN RESPECT OF AMOUNTS SUBJECT TO PRE-BASEL III TREATMENT		=Absolute
50 51 Tier 2 52 53 54 55 56	Provisions and Cumulative gains on fair value Tier 2 capital before regulatory adjustments Capital: regulatory adjustments Investments in own Tier 2 instruments Reciprocal cross-holdings in Tier 2 instruments Investments in the capital of banking, financial, insurance and takaful entities that are outside the scope of regulatory consolidation, net of eligible short positions, where the bank does not own more than 10% of the issued common share capital of the entity (amount above the 10% threshold) Significant investments in the capital banking, financial, insurance and takaful entities that are outside the scope of regulatory consolidation (net of eligible short positions) National specific regulatory adjustments REGULATORY ADJUSTMENTS APPLIED TO TIER 2 IN RESPECT OF AMOUNTS SUBJECT TO PRE-BASEL III TREATMENT Total regulatory adjustments to Tier 2 capital	97,704	=Absolute
50 51 Tier 2 52 53 54 55 56 57 58 59	Provisions and Cumulative gains on fair value Tier 2 capital before regulatory adjustments Capital: regulatory adjustments Investments in own Tier 2 instruments Reciprocal cross-holdings in Tier 2 instruments Investments in the capital of banking, financial, insurance and takaful entities that are outside the scope of regulatory consolidation, net of eligible short positions, where the bank does not own more than 10% of the issued common share capital of the entity (amount above the 10% threshold) Significant investments in the capital banking, financial, insurance and takaful entities that are outside the scope of regulatory consolidation (net of eligible short positions) National specific regulatory adjustments REGULATORY ADJUSTMENTS APPLIED TO TIER 2 IN RESPECT OF AMOUNTS SUBJECT TO PREBASEL III TREATMENT Total regulatory adjustments to Tier 2 capital Tier 2 capital (T2) Total capital (TC = T1 + T2)	97,704 97,704	=Absolute
50 51 Tier 2 52 53 54 55 56 57 58 59	Provisions and Cumulative gains on fair value Tier 2 capital before regulatory adjustments capital: regulatory adjustments Investments in own Tier 2 instruments Reciprocal cross-holdings in Tier 2 instruments Investments in the capital of banking, financial, insurance and takaful entities that are outside the scope of regulatory consolidation, net of eligible short positions, where the bank does not own more than 10% of the issued common share capital of the entity (amount above the 10% threshold) Significant investments in the capital banking, financial, insurance and takaful entities that are outside the scope of regulatory consolidation (net of eligible short positions) National specific regulatory adjustments REGULATORY ADJUSTMENTS APPLIED TO TIER 2 IN RESPECT OF AMOUNTS SUBJECT TO PREBASEL III TREATMENT Total regulatory adjustments to Tier 2 capital Tier 2 capital (T2) Total capital (TC = T1 + T2)	97,704 97,704	=Absolute
50 51 Tier 2 52 53 54 55 56 57 58 59	Provisions and Cumulative gains on fair value Tier 2 capital before regulatory adjustments Capital: regulatory adjustments Investments in own Tier 2 instruments Reciprocal cross-holdings in Tier 2 instruments Investments in the capital of banking, financial, insurance and takaful entities that are outside the scope of regulatory consolidation, net of eligible short positions, where the bank does not own more than 10% of the issued common share capital of the entity (amount above the 10% threshold) Significant investments in the capital banking, financial, insurance and takaful entities that are outside the scope of regulatory consolidation (net of eligible short positions) National specific regulatory adjustments REGULATORY ADJUSTMENTS APPLIED TO TIER 2 IN RESPECT OF AMOUNTS SUBJECT TO PREBASEL III TREATMENT Total regulatory adjustments to Tier 2 capital Tier 2 capital (T2) Total capital (TC = T1 + T2)	97,704 97,704	=Absolute



Basel-III Disclosures

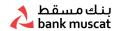
CO -	Of which Conflicted weighted and	0.404.022
60a	Of which: Credit risk weighted assets	9,401,023
60b	Of which: Market risk weighted assets	116,779
60c	Of which: Operational risk weighted assets	895,813
	I Ratios	=
61	Common Equity Tier 1 (as a percentage of risk weighted assets)	14.74%
62	Tier 1 (as a percentage of risk weighted assets)	19.59%
63	Total capital (as a percentage of risk weighted assets)	20.53%
64	Institution specific buffer requirement (minimum CET1 requirement plus capital conservation buffer plus countercyclical buffer requirements plus G-SIB/D-SIB buffer requirement expressed as a percentage of risk weighted assets)	9.25%
65	of which: capital conservation buffer requirement	1.25%
66	of which: bank specific countercyclical buffer requirement	0%
67	of which: D-SIB/G-SIB buffer requirement	1.00%
68	Common Equity Tier 1 available to meet buffers (as a percentage of risk weighted assets	6.68%
Natior	nal minima (if different from Basel III)	
69	National Common Equity Tier 1 minimum ratio (if different from Basel 3 minimum)	7.00%
70	National Tier 1 minimum ratio (if different from Basel 3 minimum)	11.25%
71	National total capital minimum ratio (if different from Basel 3 minimum)	13.25%
Amou	nts below the thresholds for deduction (before risk weighting)	
72	Non-significant investments in the capital of other financials	-
73	Significant investments in the common stock of financials	-
74	Mortgage servicing rights (net of related tax liability)	-
75	Deferred tax assets arising from temporary differences (net of related tax liability)	6,159
Applic	able caps on the inclusion of provisions in Tier 2	
76	Provisions eligible for inclusion in Tier 2 in respect of exposures subject to standardised approach (prior to application of cap)	96,652
77	Cap on inclusion of provisions in Tier 2 under standardised approach	-
78	Provisions eligible for inclusion in Tier 2 in respect of exposures subject to internal ratings-based approach (prior to application of cap)	-
79	Cap for inclusion of provisions in Tier 2 under internal ratings-based approach	-
80	Current cap on CET1 instruments subject to phase out arrangements	-
81	Amount excluded from CET1 due to cap (excess over cap after redemptions and maturities)	-
82	Current cap on AT1 instruments subject to phase out arrangements	-
83	Amount excluded from AT1 due to cap (excess over cap after redemptions and maturities)	-
84	Current cap on T2 instruments subject to phase out arrangements	-
85	Amount excluded from T2 due to cap (excess over cap after redemptions and maturities)	-



Step-1

Table 2a Reconciliation between published financial statements and regulatory scope of consolidation

	Balance sheet as in published financial statements	Under regulatory scope of consolidation
	As at 31-Mar-2023 in RO '000	As at 31-Mar-2023 in RO '000
Assets	III KO OOO	III IKO OOO
Cash and balances with CBO	746,238	746,238
Certificate of deposits with Central Banks	-	-
Due from banks	421,179	421,179
Loans & Advances/Islamic Financing - Net,	9,761,723	9,927,859
Investments in securities	1,609,671	1,609,671
Investments in associates	8,606	8,606
Loans and advances to banks	268,412	268,412
Fixed assets	67,277	67,277
Deferred Tax Asset (CET1 adjustment)	7,025	7,025
Other assets	186,191	186,191
Non-Qualifying Components of Basel III (Stage-2 ECL)	_	(166,136)
Total Assets	13,076,322	13,076,322
Liabilities		
Due to banks	1,193,859	1,193,859
Customer deposits	8,991,859	8,991,859
Current tax liabilities	64,388	64,388
Other liabilities	413,164	413,164
Deferred Tax Liabilities (CET1 adjustment)	866	866
Sukuk	46,494	46,494
Euro Medium term notes	192,853	192,853
Total liabilities	10,903,483	10,903,483
Shareholder's Equity	20,000,000	_5/5 55/ 555
Share capital	750,640	750,640
Share premium	156,215	156,215
General reserve	410,258	410,258
Retained profit	206,395	206,395
Legal reserve	139,229	139,229
Cash flow hedge reserve	-	-
Foreign currency translation reserve	(3,605)	(3,605)
Cumulative changes in fair value	1,153	(11,748)
Non-Qualifying Components of Basel III:	_,	(==/: :=/
Revaluation reserve	4,904	4,904
Impairment reserve for Restructured loans	2,330	2,330
Non-Qualifying Components of Cumulative changes in fair value	_,550	12,901
Total shareholder's equity	1,667,519	1,667,519
Perpetual Tier I capital	505,320	505,320
Total equity	2,172,839	2,172,839
· · · · · · · · · · · · · · · · · · ·		_,,300
Total Liability and shareholders' funds	13,076,322	13,076,322

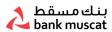


Step-2

Table 2b Reconciliation between expanded line items as per published financial statements and regulatory scope of consolidation with reference to Table 1.

	As per financial statements	Under regulatory scope of consolidation	Reference with Table 1
	As at 31-Mar-2023	As at 31-Mar-2023	
	in RO '000	in RO '000	
Assets			
Cash and balances with CBO	746,238	746,238	
Due from banks	421,179	421,179	
Investments:			
-Designated as Amortised Cost	1,373,984	1,373,984	
-Designated as Fair Value through OCI	170,256	170,256	
- Designated as fair value through profit or loss	11,597	11,597	
Strategic Investment (CET1 adjustment)	53,835	53,835	e
Investment in associates (CET1 & T2 adjustment)	8,606	8,606	
Loans & Advances/Islamic Financing - Net, Of which:	10,030,135	10,030,135	
- Loans and advances to domestic banks		70,751	
- Loans and advances to non-resident banks		377,675	
- Loans and advances to domestic customers		8,272,297	
- Loans and advances to non-resident for domestic operations		-	
- Loans and advances to non-resident for operations abroad		131,933	
- Loans and advances to SMEs		281,563	
- Financing from Islamic banking window		1,472,957	
Provision against Loans and Advances, Of which:			
- Stage 3 ECL Allowance		(314,253)	
- Stage 2 and 1 ECL Allowance Eligible as Tier 2 Capital		(96,652)	h2
- Stage 2 and 1 ECL Allowance not eligible as Tier 2 Capital ¹		(166,136)	
Fixed assets	67,277	67,277	
Other assets:	193,216	193,216	
Acceptances	108,892	108,892	
Positive value of Derivatives	25,736	25,736	
Deferred Tax Asset (CET1 adjustment)	7,025	7,025	f1
Accrued Interest & Others	51,563	51,563	
Total Assets	13,076,322	13,076,322	

¹ The bank has also applied in its capital adequacy calculation the "Prudential filter" under interim adjustment arrangement for Stage-I and Stage-II ECL in line with CBO guidelines Circular letter (BSD/CB/2020/005) dated June 03, 2020. The impact of above filter on the bank's regulatory capital is 56bps.



Step-2 (Continued)

Table 2b Reconciliation between published financial statements and regulatory scope of consolidation with reference to regulatory capital working in Table 1

	As per financial statements	Under regulatory scope of consolidation	Reference with Table
	As at 31-Mar-2023	As at 31-Mar-2023	
	in RO '000	in RO '000	
Capital & Liabilities			
Paid-up Capital, Of which:			
Amount eligible for CET1			
Paid-up share capital	750,640	750,640	a1
Share Premium	156,215	156,215	a2
Legal reserve	139,229	139,229	c1
General reserve	410,258	410,258	c2
Retained earnings	155,100	155,100	b
Current Year Profit	51,295	51,295	
Cumulative loss on Fair Value (CET1 adjustment)		(12,800)	d1
Foreign Currency Translation Reserve (CET1 adjustment)	(3,605)	(3,605)	d2
Amount eligible for AT1			
Perpetual Tier I capital	505,320	505,320	g
Amount eligible for Tier 2			
Cumulative gains on fair value- (Positive MTM after applying 55%	-	1,052	h1
haircut)			111
Reserve for restructured accounts	2,330	-	
Reserve for restructured accounts - Non- Qualifying for Basel		2,330	
Cumulative gains on fair value	1,153	12,901	
Revaluation reserve	4,904		
Revaluation reserve- Non- Qualifying for Basel		4,904	
Total Capital	2,172,839	2,172,839	
Deposits from banks	1,193,859	1,193,859	
Customer deposits	8,991,859	8,991,859	
Unsecured bonds	46,494	46,494	
Borrowings in the form of bonds and Notes	192,853	192,853	
Other liabilities	412,298	412,298	
Taxation	65,254	65,254	
Deferred Tax Liabilities (CET1 adjustment)	866	866	f2
Total Capital & Liabilities	13,076,322	13,076,322	


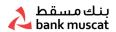
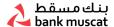


Table 3 Main features of regulatory capital instruments

1	Issuer	Additional Equity Tier 1 Capital (AET1)	Additional Equity Tier 1 Capital (AET1) 2022	Paid-up share capital
	Unique identifier (eg CUSIP, ISIN or	(,,,,,,,,,,,,,,,,,,,,,,,,,,,,,,,,,,,,,,	Suprici (NETE) EDEE	
2	Bloomberg identifier for private placement)	-	ISIN OM0000008892	MSX code: BKMB
3	Governing law(s) of the instrument Regulatory treatment	Governed by the Laws of the Sultanate of Oman.	Governed by the Laws of the Sultanate of Oman.	CMA Oman CET1 Capital
4	Transitional Basel III rules	Additional Tier 1 Capital	Additional Tier 1 Capital	CET1 Capital
5	Post-transitional Basel III rules	Additional Tier 1 Capital	NA .	CET1 Capital
6	Eligible at solo/group/group & solo	Group	Group	Group
7	Instrument type (types to be specified by each jurisdiction)	AET1 Capital	AET1 Capital	Paid-up share capital
8	Amount recognised in regulatory capital - in RO million	130.000	375.320	750.640
9	Par value of instrument - in RO	RO 1	RO 1	0.100 baisa
10	Accounting classification	Equity	Equity	Equity
11	Original date of issuance	April 03, 2017	Nov 20, 2022	Various
12	Perpetual or dated	Perpetual	Perpetual	Perpetual
13	Original maturity date	Perpetual	Perpetual	Various
14	Issuer call subject to prior supervisory approval	Yes, After 5 years	Yes, After 5 years	No
15	Optional call date, contingent call dates and redemption amount	Redemption of the capital deposit pursuant to agreement and CBO may only occur on the first call date or on any call date thereafter or on any interest payment date after the first call date.	Redemption of the AET 1 Perpetual Bonds either in full or in part pursuant to conditions mentioned in prospectus on first call date or subsequent call date (every six months after first call date).	NA
16	Subsequent call dates, if applicable	The first call date (fifth anniversary of the deposit date) or the second call date or the call date falling on any interest payment date after the first call date.	The First call date is 20 November 2027, being the date falling on the fifth anniversary of the bond Issue Date. Subsequent call dates, every six (6) months after the first call date.	NA
17	Fixed or floating dividend/coupon	Fixed	Fixed until first call date and based on index thereafter.	Floating
18	Coupon rate and any related index	5.50%	4.25% until first call date, thereafter it is sum of Reset Reference Rate (weighted average interest rate payable on Rial Omani Deposits) plus Relevant Margin (2.25%)	NA
19	Existence of a dividend stopper	No	No	No
20	Fully discretionary, partially discretionary or mandatory	Fully discretionary	Fully discretionary	Partially discretionary
21	Existence of step up or other incentive to redeem	No		No
22	Noncumulative or cumulative	Non-cumulative	Non-cumulative	NA
23	Convertible or non-convertible	Non-convertible	Non-convertible	Non-convertible
24	If convertible, conversion trigger (s)	NA	NA	NA
25	If convertible, fully or partially	NA	NA	NA
26	If convertible, conversion rate	NA	NA	NA



27	If convertible, mandatory or optional conversion	NA	NA	NA
28	If convertible, specify instrument type convertible into	NA	NA	NA
29	If convertible, specify issuer of instrument it converts into	NA	NA	
30	Write-down feature	Yes		No
31	Position in subordination hierarchy in liquidation (specify instrument type immediately senior to instrument)	The instrument is subordinated to depositors, general creditors and subordinated debt/sukuk of the bank.	The instrument is subordinated to deposit holders, general creditors, holders of subordinated debt/bonds/ sukuk of the Bank.	Sub-Debt
32	If write-down, write-down trigger(s)	Non-viability event	Non-viability event	NA
33	If write-down, full or partial	In Full or partial, as determined by the Bank in conjunction with CBO and in accordance with the Basel Regulations.	In Full or partial, as determined by the Bank in conjunction with CBO and in accordance with conditions mentioned in prospectus and the extant Basel Regulations.	NA
34	If write-down, permanent or temporary	Permanent	Permanent	NA
35	If temporary write-down, description of write-up mechanism	NA	NA	NA
36	Non-compliant transitioned features	None	None	None
37	If yes, specify non-compliant features	NA	NA	NA



Leverage Ratio

Under its Basel III guidelines, Basel Committee for Banking Supervision (BCBS) introduced a non-risk sensitive Leverage Ratio to address excessive build-up of on and off-balance sheet exposures, which was the root cause of the Financial/Credit crisis of 2008. The ratio is calculated by dividing the Tier I capital of the bank by the Bank's total assets (sum of all on and off-balance sheet assets). Being a DSIB the Bank is required to maintain a higher Leverage ratio of 5% considering the systemic importance.

Table 1: Summary comparison of accounting assets vs leverage ratio exposure measure as at September 30, 2022

	Item	RO'000
1	Total consolidated assets as per published financial statements	13,076,322
2	Adjustment for investments in banking, financial, insurance or commercial entities that are consolidated for accounting purposes but outside the scope of regulatory consolidation	(53,835)
3	Adjustment for fiduciary assets recognised on the balance sheet pursuant to the operative accounting framework but excluded from the leverage ratio exposure measure	-
4	Adjustments for derivative financial instruments	101,378
5	Adjustment for securities financing transactions (i.e., repos and similar secured lending)	
6	Adjustment for off-balance sheet items (i.e., conversion to credit equivalent amounts of off-balance sheet	
	exposures)	1,036,526
7	Other adjustments	(6,159)
8	Leverage ratio exposure	14,154,232

 Table 2: Leverage ratio common disclosure template

	Item	RO'000
1	On-balance sheet items (excluding derivatives and SFTs, but including collateral)	13,076,322
2	(Asset amounts deducted in determining Basel III Tier 1 capital)	(59,994)
3	Total on-balance sheet exposures (excluding derivatives and SFTs) (sum of lines 1 and 2)	13,016,328
	Derivative Exposures	
4	Replacement cost associated with all derivatives transactions (i.e., net of eligible cash variation margin)	22,348
5	Add-on amounts for PFE associated with all derivatives transactions	79,030
6	Gross-up for derivatives collateral provided where deducted from the balance sheet assets pursuant to the operative accounting framework	-
7	(Deductions of receivables assets for cash variation margin provided in derivatives transactions)	-
8	(Exempted CCP leg of client-cleared trade exposures)	-
9	Adjusted effective notional amount of written credit derivatives	-
10	(Adjusted effective notional offsets and add-on deductions for written credit derivatives)	-
11	Total derivative exposures (sum of lines 4 to 10)	101,378
	Securities financing transaction exposures	
12	Gross SFT assets (with no recognition of netting), after adjusting for sale accounting transactions	-
13	(Netted amounts of cash payables and cash receivables of gross SFT assets)	-
14	CCR exposure for SFT assets	-
15	Agent transaction exposures	-
16	Total securities financing transaction exposures (sum of lines 12 to 15)	-
	Other Off-balance sheet exposures	
17	Off-balance sheet exposure at gross notional amount	2,014,221
18	(Adjustments for conversion to credit equivalent amounts)	(977,695)
19	Off-balance sheet items (sum of lines 17 and 18)	1,036,526
	Capital and total exposures	
20	Tier 1 capital	2,040,363
21	Total exposures (sum of lines 3, 11, 16 and 19) Leverage Ratio	14,154,232
22	Basel III leverage ratio (%)	14.4

Bank:	bank muscat		
LCR Co	ommon Disclosure Template for the period ending: Mar-23		
		(RO '000)	
		Total Unweighted	Total Weighted
		Value (average)	Value (average)
High C	Quality Liquid Assets		
1	Total High Quality Liquid Assets (HQLA)		1,960,538
Cash C	Outflows		
2	Retail deposits and deposits from small business customers, of which:	4,076,808	206,743
3	Stable deposits	2,187,008	65,610
4	Less stable deposits	1,889,800	141,133
5	Unsecured wholesale funding, of which:	2,193,730	1,046,543
6	Operational deposits (all counterparties) and deposits in networks of cooperative banks		
7	Non-operational deposits (all counterparties)	2,193,730	1,046,543
8	Unsecured debt		
9	Secured wholesale funding		0
10	Additional requirements, of which	140,974	38,875
11	Outflows related to derivative exposures and other collateral requirements	27,530	27,530
12	Outflows related to loss of funding on debt products		
13	Credit and liquidity facilities	113,443	11,344
14	Other contractual funding obligations	179,137	179,137
15	Other contingent funding obligations	1,816,214	90,811
16	TOTAL CASH OUTFLOWS		1,562,108
Cash I	nflows		
17	Secured lending (e.g. reverse repos)		
18	Inflows from fully performing exposures	1,269,104	749,329
19	Other cash inflows		
20	TOTAL CASH INFLOWS	1,269,104	749,329
			Total Adjusted
			Value
21	TOTAL HQLA		1,960,538
22	TOTAL NET CASH OUTFLOWS		812,779
23	LIQUIDITY COVERAGE RATIO (%)		241

NSFR disclosures

Bank: Bank Muscat

Quarter ended:

Mar-23 (RO '000)

			Unweighted value by residual maturity				
ASF Item							
		No	< 6	6 months	≥ 1yr	Weighted	
		maturity	months	to < 1yr		value	
1	Capital:	2,209,206	0	0	0	2,209,206	
2	Regulatory capital	2,116,765				2,116,765	
3	Other capital instruments	92,441				92,441	
4	Retail deposits and deposits from small business customers	0	0	4,135,424	0	3,833,343	
5	Stable deposits			2,229,238		2,117,776	
6	Less stable deposits			1,906,186		1,715,567	
7	Wholesale funding:	0	41,861	3,394,093	3,030,141	4,748,117	
8	Operational deposits		41,861			20,930	
9	Other wholesale funding			3,394,093	3,030,141	4,727,187	
10	Liabilities with matching interdependent assets						
11	Other liabilities:						
12	NSFR derivative liabilities		27,530				
13	All other liabilities and equity not included in above categories	431,374					
14	Total ASF					10,790,667	
	RSF Item						
15	Total NSFR high-quality liquid assets (HQLA)					69,310	
16	Deposits held at other financial institutions for operational purposes		66,799			33,400	
17	Performing loans and securities:	0	86,067	2,023,974	7,259,646	6,883,746	
18	Performing loans to financial institutions secured by Level 1 HQLA						
19	Performing loans to financial institutions secured by non- Level 1 HQLA and unsecured performing loans to financial institutions		86,067	0		12,910	
20	Performing loans to non-financial corporate clients, loans to retail and small business customers, and loans to sovereigns, central banks and PSEs, of which			2,023,974	5,700,402	5,857,328	
21	-With a risk weight of less than or equal to 35% under the Basel II Standardised approach for credit risk						
22.	Performing residential mortgages, of which:						

34	NET STABLE FUNDING RATIO (%)					121%
33	TOTAL RSF					8,945,687
32	Off-balance sheet items				1,929,657	96,483
31	All other assets not included in the above categories	1,840,635				1,840,635
30	NSFR derivative liabilities before deduction of variation margin posted		0			0
29	NSFR derivative assets		22,113			22,113
28	Assets posted as initial margin for derivative contracts and contributions to default funds of CCPs					
27	Physical traded commodities, including gold					
26	Other Assets:	1,840,635	22,113	0	0	1,862,748
25	Assets with matching interdependent liabilities					
24	Securities that are not in default and do not qualify as HQLA, including exchange- traded equities				0	0
23	With a risk weight of less than or equal to 35% under the Basel II Standardised Approach for credit risk				1,559,244	1,013,508